



GX-X

GX-Q

GX-X/GX-Q Technical data.

Racking truck with turret head. Racking truck with telescopic forks.



first in intralogistics

Racking truck with turret head/ telescopic forks.

STILL presents the modern and futuristic GX-X with OPTISPEED.

Here are the features for this generation of trucks:

- Modular build design.
- Flexible in use.
- Scaleable dimensions and performance.
- Ergonomic work station.
- High handling capacity.
- Low energy consumption.
- Low operating costs.
- Innovative Optispeed concept is ahead of its time.

Driver's compartment.

- Roomy driver's compartment with adjustable controls and great leg room. For added safety, the driver is always kept within the contours of the truck.
- Damped driver's compartment (optional) greatly reduces impacts and shocks from uneven floors, significantly reducing operator back problems and subsequent absenteeism.
- Proportional seat and floor plate adjustment with electrical rail adjustment (optional) provides ergonomic adjustment of the controls for the best view onto the fork tips, whatever the physique.
- Luxury tilting seat with individual weight and horizontal adjustments is gentle on the neck when looking upwards at the load, or when looking around the side of the mast.
- Open steps enable trouble free entry and exit.
- Individual storage facilities with large utensil compartments, A4 storage areas and drinks holders.
- High level of safety due to optimised visibility overhead guard with inclined strut arrangement and superb all-round vision.
- An ergonomic joystick with maintenance-free sensor technology for the actuation of all hydraulic functions without changing grip and noticeable direction selection.

Modern efficient technology.

- Energy recovery when braking and when lowering the main lift.
- Three-phase drive technology for peak performance with high efficiency and low operating costs. Wear-free for high availability and greater handling capacity.
- Peak speeds even when lowering unladen in auxiliary lift.
- Powerful low wear hydraulics.
- Sensitive secondary movements thanks to proportional valve technology.
- Powerful, effective hoist movements, pump speed regulated by on/off valve technology.
- Particularly low wear due to low working pressure and integral high pressure filter.
- Compact, stable build for optimal utilisation of space and safe working - even at extreme heights.
- Smaller aisle widths or greater safety clearances due to turret head with integral overreach.
- Integral height measurement system for precise positioning of the
- Maximum residual capacity due to optimal matching of the truck width to the aisle width.
- Speedy, trouble-free entry into the aisle thanks to the variably adjustable mechanical rail guidance.



OPTISPEED Version 3.x - the futuristic control concept.

The excellent performance data and optimal technical conditions of the GX-X can only be fully utilised by OPTISPEED 3 x, both for driving and hoisting, and also for secondary movements.

- Powerful microprocessor, drive and hoist pulse controller.
 The individual controls, sensors and actuators are cross linked by CAN bus.
- The CAN Bus with CAN Open protocol provides high flexibility and quick service access.
- The height measurement system provides the absolute fork height.
 Thanks to the non-slip, reliable height detection, also incorporating the auxiliary lift, performance-optimised driving profiles and load change cycles can be realised.

Features.

- Made-to-measure performance by the selection and suitable combination of the drives.
- Quick load changes thanks to automatic adjustment of the deceleration and acceleration ramps.
- Dynamic, intelligent load diagram for greater safety in the warehouse.
- Increased turnover of goods due to standard synchronous slewing in the aisle and in front of the racking.
- Increased performance due to the optional equipment: load sensing and weight measurement.
- Less damage to the truck, goods and equipment due to individual adjustment of the speeds, end positions, acceleration and deceleration to the application conditions.
- Greater functional convenience/safety as all moving axes are continuously measured and monitored.
- Effective configuration, diagnosis and maintenance through a modem or with the Service Tool Box through a central interface
- Fast reaction time due to on-board diagnosis at the operating panel.
- Safe and fast commissioning by the "teach-in" process for the main functions, directly on the operating panel.
- Individual driver settings ergonomics and driving comfort can be specifically adjusted to the application conditions and the operator, for truly optimised performance.
- Improved access control thanks to optional PIN code instead of key.
- Integral height pre-selection for fast, safe and comfortable height positioning (optional).
- Automatic forks cycle for quicker and easier load changes.



Steering.

- Electric steering acting directly on the drive through a gear for easy accurate positioning.
- Free ranging, mechanically or inductively guided in the racking, with automatic straight ahead setting of the steered drive wheel and non-contact aisle recognition.

Chassis.

- Rigid steel structure with large running wheels for high driving comfort.
- Optional removable battery side plates protect the battery and round off the overall image of the chassis design.
- Various chassis widths.

Masts.

- Telescopic mast "Light" optimised for smaller loads of up to 1,000 kilograms.
- Telescopic mast as standard.
- Triplex mast with free lift for wherever joists, doorways or fixtures make a lower closed mast height necessary.
- Three-point mast structure, sturdy and rigid for congenial working even at extreme heights.

Turret head with auxiliary lift.

A functional group for load pick-up on three sides, with integral controller and hydraulics. Unnecessarily long connections such as cables and hydraulic hoses are done away with, increasing operating reliability in the long term. Diagnosis and maintenance becomes easier and faster.

- Great flexibility due to synchronous rotation, enabling the operator to service the left and right hand sides of the racking in a single pass.
- The total lift height is increased by the auxiliary lift (optional).
- Optimal space utilisation right up to the ceiling. Higher handling capacity due to simultaneous lowering with the main lift.
- High lowering speed even with low load weights.

Hydraulics.

The truck is fitted as standard with proportional valve technology for particularly sensitive and smooth control of secondary movements. The hoist pump speed controlled through on/off valves by the hoist pulse controller for maximum effectiveness.

- All movements can be separately and individually adjusted to the application conditions.
- All end positions are approached gently and smoothly.
- Up to 15% energy recovery is possible due to the hoist motor acting as a generator when lowering.
- The bypass concept when lowering allows sensitive, precise positioning.

Three-phase drive technology.

The low wear, low maintenance drive units combined with the offload switching MOSFET technology are the basis for an efficient, robust and economical drive concept.

- 48-volt drive modules.
- Monitoring and display of the drive states for effective preventive maintenance.
- The enclosed air-cooled three-phase motor does not move with the steering, so there are no cable connections under stress.
- Generously dimensioned gearbox and drive wheel for high driving comfort and safety.
- High torque and peak speeds with particularly sensitive control for driving, independent of the load. Economical for low energy consumption and maintenance, with above-average performance.

Brake system.

- Generator brake as a service brake. Electrical spring-loaded brake for parking/securing and as an emergency stop.
- Two independent braking systems operate practically wear free.
- Optional running wheel brake to increase the braking and driving performance.

CAN bus.

- All controllers, sensors and actuators are linked to each other.
- Great flexibility due to central access to all units and functions.
- High level of safety due to tried and tested technology from the car and commercial vehicle field.
- Additional operating reliability thanks to less wiring and fewer sensors.

Battery compartment.

Battery changing from one side using a roller track with battery changing frame.

Auxiliary equipment in the driver's workplace.

- Hydraulically damped driver's seat.
- Proportional seat and floor plate adjustment.
- Tilting seat.
- Seat heater.
- Workplace illumination.
- Working spotlights.
- Reading lamp.
- DIN A4 writing surface with document clip.
- Overhead guard covers in Macrolon or mesh grid.
- Preparation for radio installation integrated in the overhead guard.
- Fork camera systems with integral colour display.
- Panoramic rear-view mirror.
- Climbing aid on overhead guard leg.
- Digisound acoustic interval signals.
- PIN code access authorisation through numeric key pad.
- Standardised interface for data terminal, scanner, printer.
- Dual pedal control.

Auxiliary equipment - turret head.

- Fork carriages for different pallets.
- Various attachment frames.
- Overreach for turret head.
- Hydraulics turret head functions.
- Tooth flank guard in the area of the turret head (recommended for bagged goods).
- Three variants of hydraulic fork adjuster.
- Load sensing.
- Weight sensing.
- Weight measurement.
- Fork sideshift cut-out.

Battery compartment and battery.

- Various capacities of 48-volt battery for different power classes.
- Battery roller track for side battery changes.
- Side battery locking device, electronically monitored.
- Battery compartment side covers.
- Cable set for replacement battery.

Safety.

- Automatic braking at end of aisle, various versions.
- Hoist cut-outs and various drive cut-outs.
- Integral mobile personal protective equipment.
- Additional braking system for the load wheels.

Automation components.

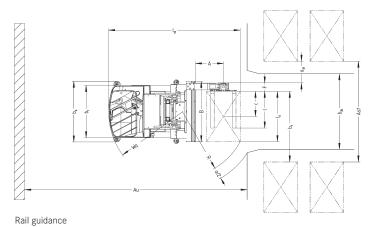
- Automatic fork cycle.
- Lift height preselection system.
- Semi-automatic shelf approach, OPTISPEED 4.0.
- Automation interface for unmanned fully automatic operation.
- Materialflow Management MMS, radio data transfer with data terminal, terminals, printer and scanner. Increases the efficiency by paperless Materialflow control.

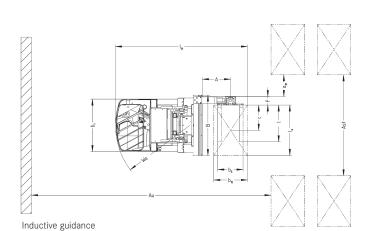
Telescopic mast "light" with turret head (all heights given in mm) Type 1* Overall height h₁ Total lift from floor Main lift Height lowered Aux. lift 2* Greatest Height 3* h₂₄ (h₃+h₉) h₂₅ (h₃+h₉+h₁₃) h₄ (h₃+2200) hз h₁₃ h₉ 4,900 8,655 8,595 7,600 60 995 9,800 4,400 7,595 7,655 6,600 60 995 8,800 3,900 6,655 6,595 5,600 60 995 7,800 3,400 5,655 5,595 4,600 995 6,800 60 2,900 4,595 60 995 4,655 3,600 5,800 2,400 3,655 3,595 2,600 60 995 4,800 2,200 3,255 3,195 2,200 60 995 4,400

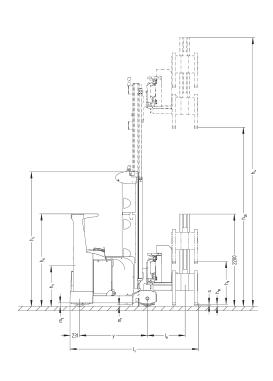
Telescopic mast with turret head (all heights given in mm)										
Type 1*	Type 1* Total lift from floor Total lift Main lift Height lowered Aux. lift 2* Greatest Height 3*									
Overall height h	h ₂₅ (h ₃ +h ₉ +h ₁₃)	h ₂₄ (h ₃ +h ₉)	h₃	h ₁₃	h ₉	h ₄ (h ₃ +2200)				
4,900	8,255	8,195	7,200	60	995	9,400				
4,400	7,255	7,195	6,200	60	995	8,400				
3,900	6,255	6,195	5,200	60	995	7,400				
3,400	5,255	5,195	4,200	60	995	6,400				
2,900	4,255	4,195	3,200	60	995	5,400				
2,400	3,255	3,195	2,200	60	995	4,400				
2,200	2,855	2,795	1,800	60	995	4,000				

Triplex mast with turret head (all heights given in mm)												
Type 1*	Type 1* Total lift from floor Total lift Main lift Free lift Height lowered 1* Aux. lift 2* Greatest Height 3*											
Overall height h ₁	h ₂₅ (h ₃ +h ₉ +h ₁₃)	h ₂₄ (h ₃ +h ₉)	h₃	h ₂	h ₁₃	h∘	h ₄ (h ₃ +2200)					
3,900	8,505	8,445	7,450	2,650	60	995	9,650					
3,400	7,405	7,345	6,350	2,150	60	995	8,550					
2,900	6,105	6,045	5,050	1,650	60	995	7,250					
2,400	2,400 4,605 4,545 3,550 1,150 60 995 5,750											
2,200	4,005	3,945	2,950	950	60	995	5,150					

- 1^{\star} Intermediate overall heights on request 2^{\star} No intermediate lift is used: h_{9} = 0 mm 3^{\star} Without auxiliary lift the attachment overall height is 1,450 mm







	GX-	X Racking truck with turret head				
	1.1	Manufacturer			STILL	STILL
S	1.2	Manufacturer's model designation			GX-X TE	GX-X TR
Characteristics	1.3	Drive (electric, diesel. petrol LPG, mains)			Electric	Electric
cter	1.4	Controls (Hand, pedestrian, stand on, seated, order picker)			Stand-on/Seated	Stand-on/Seated
hara	1.5	Capacity/load	Q	kg	bis 1350	bis 1350
5	1.6	Load centre	С	mm	600	600
	1.9	Wheel base	у	mm	1811	1943
ts	2.1	Truck weight (inc. battery)		kg	5987*	6938*
Weights	2.2	Axle load laden, drive end/load end		kg	1740/5597	2103/6185
š	2.3	Axle load unladen, drive end/load end		kg	2280/3707	2596/4343*
	3.1	Tyres			Polyur	ethane
	3.2	Tyre diameter/width drive end		mm	360/140	360/140
els se	3.3	Tyre diameter/width load end		mm	370/160	370/160
Wheels	3.5	Number of wheels (x=drive wheel) drive end/load end			1x/2	1x/2
	3.6	Track width, front	b10	mm	1290	1290
	3.7	Track width, rear	b11	mm	0	0
	4.2	Height, mast lowered	h ₁	mm	3400	3400
	4.3	Free lift	h ₂	mm	-	2150
	4.4	Lift	hз	mm	4200	6350
	4.5	Height, mast raised	h ₄	mm	5650*	7800*
	4.7	Height over overhead guard (cab)	h ₆	mm	2200	2200
	4.8	Standing height, lowered	h ₇	mm	1050	1050
	4.15	Height lowered	h ₁₃	mm	60	60
	4.19	Overall length (inc. forks)	l ₁	mm	3100	3232*
	4.21	Overall width load wheel axle	b ₁ /b ₂	mm	1250/1500	1250/1500
"	4.22	Fork dimensions	s/e/l	mm	50/120/1200	50/120/1200
sions	4.23	Fork carriage DIN 15173 Class/Form A.B		mm	Spe	cial
Basic dimensions	4.24	Fork carriage width	bз	mm	710	710
Ē	4.25	Overall fork width min./max.	b₅	mm	560/640	560/640
Sasic	4.27	Width over guide rollers	b ₆	mm	1645	1645
_	4.29	Side shift	b7	mm	1308	1308
	4.31	Floor clearance under mast, laden	m ₁	mm	40	40
	4.32	Floor clearance, centre of wheel-base	m ₂	mm	80	80
	4.34	Working aisle width	Ast	mm	variable*	variable*
	4.35	Turning radius	Wa	mm	variable*	variable*
	4.38	Distance to turret head pivot point	l ₈	mm	variable*	variable*
	4.39	Length of traverse arm	A	mm	variable*	variable*
	4.40	Width, side-shift carriage	В	mm	variable*	variable*
	4.41	Width of traverse arm	F	mm	variable*	variable*
	4.42	Transfer aisle width, min	Au	mm	variable*	variable*
	5.1	Travel speed laden/unladen		km/h	variable*	variable*
ce	5.2	Hoist speed laden/unladen		m/s	variable*	variable*
mar	5.3	Lowering speed laden/unladen		m/s	variable*	variable*
Pertormance	5.4	Side-shift speed laden/unladen		m/s	variable*	variable*
ጟ	5.9	Acceleration time (over 10 m) laden/unladen		S	variable*	variable*
	5.10	Service brake			Gene	
	6.1	Drive motor, rating		kW	6.5 kW/S2=60 min	
jo	6.2	Hoist motor, rating		kW	·	
E-Motor	6.3	Battery to IEC 254-2 A, B, C, No			IEC 254-2; C	
ن	6.4	Battery type, voltage, Rated capacity C5		V/Ah	PzS, 48 V	,1120 Ah
	6.5	Battery weight +/- 5% (depends on make)		kg	16	
.:	8.1	Drive control			Micropr	
Misc.	8.4	Sound level, drivers ear		dB(A)	6	8

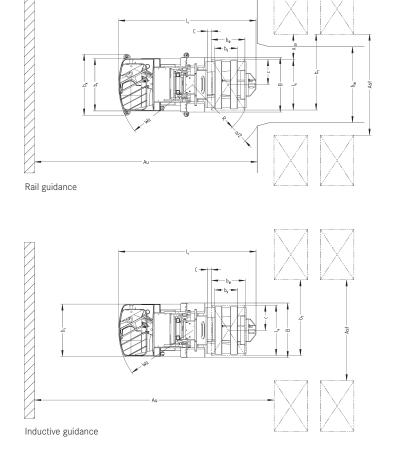
Figures can vary by +/- 10%. The calculated drive profiles are based on our floor guidelines. Subject to technical changes. * The figures are scaleable and conform to the customer's individual requirements

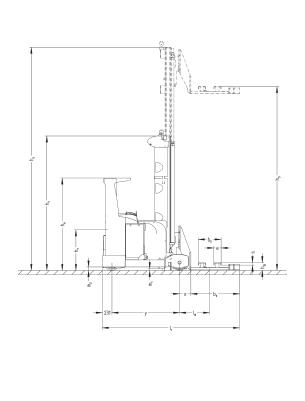
Telescopic mast "light" with telescopic forks (all heights given in mm) Type 1* Overall height h₁ Greatest Height Total lift from floor Total lift Main lift Height lowered h₂₄ (h₃+h₉) h₂₅ (h₃+h₉+h₁₃) hз h13 h₄ 7,600 4,900 7,600 380 8,700 4,400 6,980 6,600 6,600 380 7,700 3,900 5,980 5,600 5,600 380 6,700 3,400 4,980 4,600 4,600 380 5,700 3,980 2,900 3,600 3,600 380 4,700 2,400 2,980 2,600 2,600 380 3,700 2,200 2,580 2,200 2,200 380 3,300

Telescopic mast with telescopic forks (all heights given in mm)									
Type 1*	Total lift from floor	Total lift	Main lift	Height lowered	Greatest Height				
Overall height h	h ₂₅ (h ₃ +h ₉ +h ₁₃)	h ₂₄ (h ₃ +h ₉)	hз	h ₁₃	h ₄				
4,900	7,580	7,200	7,200	380	8,500				
4,400	6,580	6,200	6,200	380	7,500				
3,900	5,580	5,200	5,200	380	6,500				
3,400	4,580	4,200	4,200	380	5,500				
2,900	3,580	3,200	3,200	380	4,500				
2,400	2,580	2,200	2,200	380	3,500				
2,200	2,180	1,800	1,800	380	3,100				

Triplex mast with telescopic forks (all heights given in mm)											
Type 1*	Total lift from floor	Total lift	Main lift	Free lift	Height lowered 1*	Greatest Height					
Overall height h ₁	h ₂₅ (h ₃ +h ₉ +h ₁₃)	h ₂₄ (h ₃ +h ₉)	h ₃	h ₂	h ₁₃	h ₄					
3,900	7,830	7,450	7,450	2,650	380	8,700					
3,400	6,730	6,350	6,350	2,150	380	7,600					
2,900	5,430	5,050	5,050	1,650	380	6,300					
2,400	2,400 3,930 3,550 3,550 1,150 380 4,800										
2,200	3,330	2,950	2,950	950	380	4,200					

^{1*} Intermediate overall heights on request



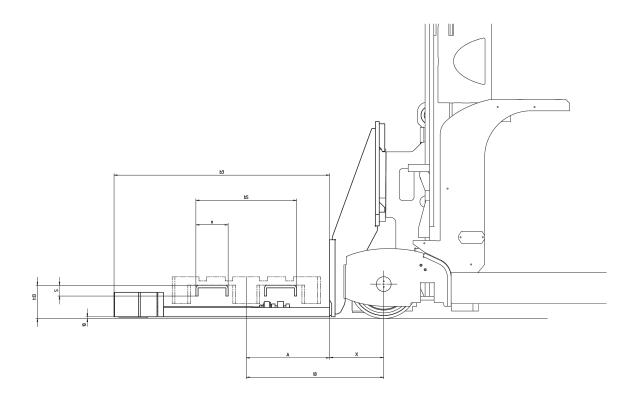


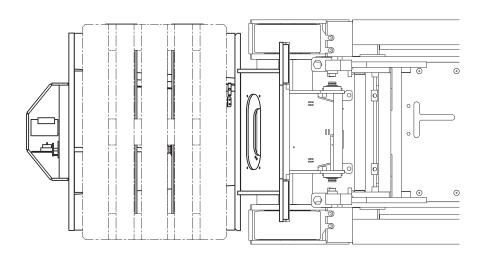
	GX-	·Q Racking truck with Telescopic Forks					
	1.1	Manufacturer			STILL	STILL	
S	1.2	Manufacturer's model designation			GX-Q TE	GX-Q TR	
istic	1.3	Drive (electric, diesel. petrol LPG, mains)			Electric	Electric	
Characteristics	1.4	Controls (Hand, pedestrian, stand on, seated, order picker)			Stand-on/Seated	Stand-on/Seated	
hara	1.5	Capacity/load	Q	kg	1250	1250	
5	1.6	Load centre	С	mm	600	600	
	1.9	Wheel base	у	mm	1811	1943	
ts	2.1	Truck weight (inc. battery)		kg	5848*	6799	
Weights	2.2	Axle load laden, drive end/load end		kg	1864/5234	2217/5832	
8	2.3	Axle load unladen, drive end/load end		kg	2344/3504	2654/4145	
	3.1	Tyres			Polyur	ethane	
	3.2	Tyre diameter/width drive end		mm	360/140	360/140	
sels	3.3	Tyre diameter/width load end		mm	370/160	370/160	
Wheels	3.5	Number of wheels (x=drive wheel) drive end/load end			1x/2	1x/2	
	3.6	Track width, front	b ₁₀	mm	1240	1240	
	3.7	Track width, rear	b11	mm	0	0	
	4.2	Height, mast lowered	h ₁	mm	3400	3400	
	4.3	Free lift	h ₂	mm		2150	
ĺ	4.4	Lift	h ₃	mm	4200	6350	
	4.5	Height, mast raised	h ₄	mm	5500*	7600	
l	4.7	Height over overhead guard (cab)	h ₆	mm	2200	2200	
ĺ	4.8	Standing height, lowered	h ₇	mm	1050	1050	
İ	4.15	Height lowered	h ₁₃	mm	380	380	
	4.19	Overall length (inc. forks)	I ₁	mm	3505*	3637	
١	4.21	Overall width load wheel axle	b ₁ /b ₂	mm	1250/1450	1250/1450	
ions	4.22	Fork dimensions	s/e/l	mm	65/174/1200	65/174/1200	
sua	4.24	Fork carriage width	b ₃	mm	1165	1165	
iệ	4.25	Overall fork width min./max.	b5	mm	545/545	545/545	
Basic dimensions	4.27	Width over guide rollers	b ₆	mm	1595	1595	
	4.29	Side shift	b 7	mm	1400	1400	
	4.31	Floor clearance under mast, laden	m ₁	mm	40	40	
ĺ	4.32	Floor clearance, centre of wheel-base	m ₂	mm	80	80	
İ	4.34	Working aisle width	Ast	mm	variable*	variable*	
	4.35	Turning radius	Wa	mm	variable*	variable*	
ĺ	4.38	Distance Telescopic forks - mid-point	l ₈	mm	variable*	variable*	
	4.39	Length of Telescopic fork bed	A	mm	variable*	variable*	
	4.40	Width, side-shift carriage	В	mm	variable*	variable*	
	4.42	Transfer aisle width, min	Au	mm	variable*	variable*	
	5.1	Travel speed laden/unladen		km/h	variable*	variable*	
9	5.2	Hoist speed laden/unladen		m/s	variable*	variable*	
nan	5.3	Lowering speed laden/unladen		m/s	variable*	variable*	
Performance	5.4	Side-shift speed laden/unladen		m/s	variable*	variable*	
Per	5.9	Acceleration time (over 10 m) laden/unladen		S	variable*	variable*	
	5.10	Service brake				rator	
	6.1	Drive motor, rating		kW	6.5 kW/S		
	6.2	Hoist motor, rating		kW	24 kW/S3=40%*		
E-Motor	6.3	Battery to IEC 254-2 A, B, C, No			IEC 254-2; C		
並	6.4	Battery type, voltage, Rated capacity C₅		V/Ah	PzS, 48 V, 1120 Ah		
	6.5	Battery weight +/- 5% (depends on make)		kg	1688		
	8.1	Drive control			Micropr		
Misc.	8.4	Sound level, drivers ear		dB(A)		8	
2							

Figures can vary by +/- 10%. The calculated drive profiles are based on our floor guidelines. Subject to technical changes. * The figures are scaleable and conform to the customer's individual requirements

	Telescopic forks Two versions h13 - 180 mm or h13 - 380 mm										
							a ₂₁ = 90 mm				
l ₆ x b ₁₂ pallet	А	a22	X	l ₈	bз	b ₇	Ast	A _u min.	Q max.		
1200x800	450	50	298	748	1165	1350	1380	variable*	1250		
1200x1000	550	50	298	848	1365	1350	1380	variable*	1000		
1200x1200	650	50	298	948	1565	1350	1380	variable*	800		
1240x835	450	30	298	748	1165	1400	1420	variable*	1250		
1300x1300	700	50	298	998	1665	1450	1480	variable*	800		

 $^{^{\}star}\,$ The figures are scaleable and conform to the customer's individual requirements











Your contact

STILL GmbH

Berzeliusstraße 10

D-22113 Hamburg

Telephone: +49 (0)40/73 39-2000

Telefax: +49 (0)40/73 39-2001

info@still.de

For further information please visit:

www.still.de/GX-X