



EXV-SF Technical Data High Lift Pallet Truck with Stand-on Platform

EXV-SF 14

EXV-SF 16

EXV-SF 20



first in intralogistics



1.1	Manufacturer			STILL	STILL	STILL	STILL	STILL	STILL
1.2	Manufacturer's type designation			EXV-SF 14	EXV-SF 14i	EXV-SF 16	EXV-SF 16i	EXV-SF 20	EXV-SF 20i
1.3	Drive			Electric	Electric	Electric	Electric	Electric	Electric
1.4	Operator type			Pedestrian/standing	Pedestrian/standing	Pedestrian/standing	Pedestrian/standing	Pedestrian/standing	Pedestrian/standing
1.5	Rated capacity/rated load		Q	kg 1400	1400 (2000) 1	1600	1600 (2000) ¹	2000	2000 (2000) 1
1.6	Load centre distance		C	mm 600	600	600	600	600	600
1.8	Load distance, centre of drive axle to fork		X	mm 724 ²	724 ² /646 ^{2,3}	724 ²	724 ² /646 ^{2, 3}	724 ²	724 ² /646 ^{2,3}
1.9	Wheel base		V	mm 1311 ⁴	1311 4/1233 3,4	13114	1311 4/1233 3, 4	1425	1425/1347³
2.1	Service weight (incl. battery)			kg 1150	1140	1150	1140	1730	1670 ⁵
2.2	Axle loading, laden	drive end/load end		kg 996/1554	1003/1537	1015/1735	1010/1730	1336/2394	1249/2421 5
2.3	Axle loading, unladen	drive end/load end		kg 785/365	780/360	785/365	780/360	1162/568	1152/518 5
3.1	Tyres	anvo onaj roda ona		Polyurethane	Polyurethane	Polyurethane	Polyurethane	Polyurethane	Polyurethane
3.2	Tyre size	drive end		mm Ø 230 x 90	Ø 230 x 90	Ø 230 x 90			
3.3	Tyre size	load end		mm Ø 85 x 85 (Ø 85 x 60) 6	Ø 85 x 85 (Ø 85 x 60) ⁶	Ø 85 x 85 (Ø 85 x 60) ⁶	Ø 85 x 85 (Ø 85 x 60) ⁶	Ø 85 x 85 (Ø 85 x 60) ⁶	Ø 85 x 105 (Ø 85 x 80) ⁶
3.4	Support castor size	1000 0110		mm 2x Ø 150 x 50	2x Ø 140 x 50	2x Ø 140 x 50			
3.5	Number of wheels (x = driven)	drive end/load end		1x + 2/2 (1x + 1/4) ⁶	1x + 2/2 (1x + 1/4) ⁶	1x + 2/2 (1x + 1/4) ⁶	1x + 2/2 (1x + 1/4) ⁶	1x + 2/2 (1x + 1/4) ⁶	1x + 2/2 (1x + 1/4) ⁶
3.6	Tread	drive end	h ₁₀	mm 534	534	534	534	534	534
3.7	Tread	load end		mm 380	380	380	380	370	370
4.2	Height	mast lowered			See mast table		See mast table		e mast table
4.3	Free lift	made lowered	h ₂		See mast table		See mast table		e mast table
4.4	Lift		h ₃		See mast table		See mast table		e mast table
4.5	Height	mast extended	-		See mast table		See mast table		e mast table
4.6	Initial lift	made dicemada	h ₅	mm	130		130		130
4.9	Height drawbar in driving position	min./max.		mm 1175/1380	1175/1380	1175/1380	1175/1380	1175/1380	1175/1380
4.15	Fork height, lowered	Tillit, Tilax.	h ₁₃	mm 86	86	86	86	86	86
4.19	Overall length		I ₁	mm 1993 ^{2, 4} /2401 ^{2, 4, 7}	2108 ² /2516 ^{2,7}	2108 ² /2516 ^{2,7}			
4.20	Length to face of forks		lo lo	mm 843 ^{2,4} /1251 ^{2,4,7}	843 ^{2, 4} /1251 ^{2, 4, 7}	843 ^{2,4} /1251 ^{2,4,7}	843 ^{2,4} /1251 ^{2,4,7}	958 ² /1366 ^{2,7}	958 ² /1366 ^{2,7}
4.21	Overall width		b ₁	mm 800	800	800	800	810	810
	Fork dimensions		s/e/l	mm 55 8/182/1150	55 ⁸ /182/1150	55 8/182/1150	55 ⁸ /182/1150	73/210/1150	73/210/1150
4.24	Fork carriage width		b ₃	mm 780	780	780	780	780	780
4.25			b ₅	mm 560/680	560/680	560/680	560/680	580/680	580/680
4.26	Width between wheel arms		b ₄	mm 255/375	255/375	255/375	255/375	230/330	230/330
4.32	Ground clearance, centre of wheel base		m ₂	mm 30	20/150 ³	30	20/150 ³	20	20/150 ³
4.34			A _{st}	mm 2406 ⁴ /2795 ^{4,7}	2390 ^{3,4} /2777 ^{3,4,7}	2406 ⁴ /2795 ^{4, 7}	2390 3,4/2777 3,4,7	2519 ⁵ /2909 ^{5, 7}	2503 ^{3, 5} /2892 ^{5, 7}
4.35	Working aisle width for pallet 800 x 1200 lengthways Turning radius		Wa	mm 1584 ⁴ /1973 ^{4,7}	1507 3.4/1894 3.4.7	1584 ⁴ /1973 ^{4,7}	1507 ^{3,4} /1894 ^{3,4,7}	1697 ⁵ /2087 ^{5,7}	1620 ³ /2009 ^{3,5,7}
5.1	Travel speed	laden/unladen	-		.07 4.0/4.0 6.0/6.0 8.0/10.07	4.0/4.0 6.0/6.0 8.0/10.07	4.0/4.0 6.0/6.0 8.0/10.07	4.0/4.0 6.0/6.0 8.0/10.07	4.0/4.0 6.0/6.0 8.0/10.07
5.2	Lift speed	laden/unladen		m/s 0.16/0.30	0.16/0.30	0.16/0.30	0.16/0.30	0.15/0.30	0.15/0.30
5.3	Lowering speed	laden/unladen		m/s 0.38/0.35	0.38/0.35	0.38/0.35	0.38/0.35	0.31/0.31	0.15/0.30
5.8	Max. gradeability kB 5	laden/unladen		% 9.2°/9.2°	10.0/22.0	9.29/9.29	10.0/22.0	5.6°/5.6°	8.0/23.0
5.10	Service brake	iaueil/ uilladell		Electromagnetic	Electromagnetic	Electromagnetic	Electromagnetic	Electromagnetic	
6.1	Drive motor, rating S2 = 60 min			kW 2.3	2.3	2.3	2.3	2.3	Electromagnetic 2.3
6.2	Lift motor, rating at S3 = 15%			kW 3.2	3.2	3.2	3.2	3.2	3.2
6.3	Battery according to DIN 43531/35/36 A, B, C, no			2 PzS	2 PzS	2 PzS	2 Pz\$	3 PzS	3 PzS
6.4	-			V/Ah 24/230	24/230	24/230	24/230	24/345	24/345
6.5	Battery voltage/rated capacity K ₅			kg 212	212	212	212	288	288
6.6	Battery weight ±5% (depends on make)		L	Wh/h 1.18	1.27	1.19	1.29	1.48	1.62
0.0	Energy consumption according to VDI cycle Drive control		K	AC control	AC control	AC control	AC control	AC control	AC control
8.1									

 1 Load capacity on initial lift 2 With Tele or NiHo mast (x -26 mm; I $_{\rm 1}$ and I $_{\rm 2}$ +26 mm with Triplex mast)

3 Wheel arms raised

4 +75 mm with 3 PzS and +150 mm with 4 PzS

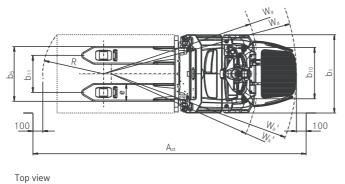
⁵ With Triplex mast 4,476 mm and battery weight 302 kg

6 With tandem rollers

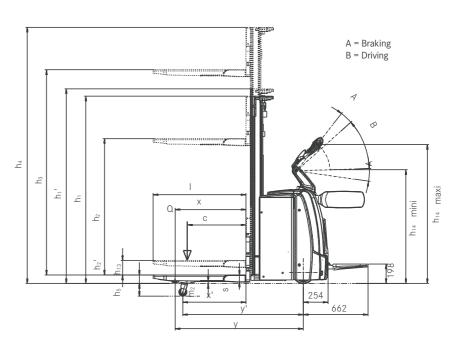
Platform lowered

 8 Preferred while using a pallet cage; a carriage with forks thickness s = 71 mm is also available

With sharp-edged ramp break-over angle



Side view



EXV-SF High Lift Pallet Truck with Stand-on Platform Mast Tables



				T.1.								
				Tele								
4i-	EXV-SF 14 - EXV-SF 14 i - EXV-SF 16 i											
	Height	h ₁	mm	1415²	1665²	1915	2115	2365	2565	2815		
- EXV-SF	Mast height with used initial lift	h ₁ '	mm	1490	1740	1990	2190	2440	2640	2890		
	Free lift	h ₂	mm	-	-	-	-	-	-	-		
- 14 F 16	Free lift ¹	h ₂	mm	150	150	150	150	150	150	150		
EXV-SF 1 EXV-SF	Lift	h ₃	mm	1844	2344	2844	3244	3744	4144	4644		
盗으	Height, mast extended	h_4	mm	2930	3430	3930	4330	4830	5230	5730		

				NiHo						Triplex				
4i -	EXV-SF 14 - EXV-SF 14i - EXV-SF 16i													
	Height	h ₁	mm	1415²	1665 ²	1915	2115	2365	2565	1665 ²	1915	2065	2265	2315
EXV-SF 1 EXV-SF	Mast height with used initial lift	h ₁ '	mm	-	-	-	-	-	-	-	-	-	-	-
	Free lift	h ₂	mm	895	1145	1395	1595	1845	2045	1145	1395	1545	1745	1795
: 14 F 16	Free lift ¹	h ₂	mm	-	-	-	-	-	-	-	-	-	-	5466
EXV-SF 1 EXV-SF	Lift	h ₃	mm	1844	2344	2844	3244	3744	4144	3516	4266	4716	5316	5466
	Height, mast extended	h_4	mm	2930	3430	3930	4330	4830	5230	4602	5352	5802	6402	6552

 $^{^{\}rm 1}$ With increased mast height $h_1{^{\rm 1}}$ $^{\rm 2}$ Mast not available with battery tray 2 PzS SV and 3 PzS SV (replacement using crane)

				Tele			NiHo			Triplex		
	EXV-SF 20 - EXV-SF 20i											
	Height	h ₁	mm	1915	2115	2365	1915	2115	2365	1665	1915	2065
20- 20i	Mast height with used initial lift	h ₁ '	mm	1990	2190	2440	-	-	-	-	-	-
유 사	Free lift	h ₂	mm	-	-	-	1315	1515	1765	1065	1315	1465
	Free lift ¹	h ₂	mm	150	150	150	-	-	-	-	-	-
	Lift	h ₃	mm	2684	3084	3584	2684	3084	3584	3276	4026	4476
	Height, mast extended	h ₄	mm	3770	4170	4670	3770	4170	4670	4362	5112	5562

 $^{^{1}}$ With increased mast height $h_{1}{}^{\prime}$




EXV-SF High Lift Pallet Truck with Stand-on Platform Detailed Photos



Everything in view, all the time: colour display with a range of language-independent symbols shows you all of the important functions at a glance



Safe even when cornering: automatic speed reduction around corners



Reduces back strain: air suspended stand-on platform adjustable to the individual weight of the driver



Safe standing at all times: laterally adjustable protective arms ensure that driving is constantly safe



Ready at all times: high availability thanks to optional lateral battery change



Fast and safe: innovative battery plug lock enables fast battery replacement, without the risk of jamming



Maximum power: if the mast is not required, up to 2.0 t can be carried on the initial lift $\,$



Maximum turnover performance: 10 km/h top driving speed

EXV-SF High Lift Pallet Truck with Stand-on Platform Power meets innovation

Optimal utilisation of storage area: high storage compaction due to very high residual load capacity

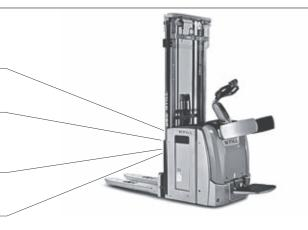
Protects the back: air-cushioned stand-on platform which can be adjusted to individual driver's weight

Everything in view, all the time: colour display with a range of language-independent symbols shows you all of the important functions at a glance

High handling rate due to high driving speeds of up to 10 km/h

The EXV-SF high lift pallet truck is unbelievably fast, extremely strong and highly intelligent. With an extended stand-on platform and lateral protective arms, it accelerates to a top speed of 10 km/h, and moves up to 2,000 kg of pallets in record time. Thanks to its huge residual load capacity, it can also store a great deal at a great height – depending on the mast, storage heights of well over five metres are not a problem. This smart warehouse organiser is also the only high lift pallet truck to date with an informative colour display.

As well as displaying basic information, such as the battery's state of charge, numerous language-independent symbols facilitate the optimal operation of this strong high lift pallet truck. Together with its powerful



and low-maintenance motor and its precise control elements suitable for either left- or right-handed operators, it can achieve unprecedented reloading of pallets. Optional load capacity display, speed reduction around corners as standard, and optional combi-tiller provide optimum driver safety and enable the EXV-SF to turn and move easily – even in the most confined spaces. The EXV-SF high lift pallet truck, which is as strong as it is smart, means that you can always keep your flow of goods safely under control; from transporting loads within the pre-storage area to operating the shelving system – and you will be thankful for the stand-on platform over longer distances.

Extensive Equipment

Power

- Optimal utilisation of storage space: high storage compaction due to very high residual load capacity
- Strong and fast: up to 2,000 kg lifting capacity and maximum speed of 10 km/h
- High handling rate: powerful, reliable and low-maintenance electrical drive and steering motor
- The right driving programme for all situations: ECO, BOOST or Blue-Q from maximum handling rate to highest efficiency

Precision

- Fatigue-free operation: precise and intuitive electrical steering unit
- Precise operation even in the most confined spaces: sensitive proportional valve control and optional creep speed function
- Best view for precise operation: free view mast and centrally mounted tiller ensure clear view of the tips of the forks
- Reliable, even in narrow spaces: compact dimensions, high manoeuvrability and folding stand-on platform

Ergonomics

- Protects the back: can be adjusted to individual driver's weight, aircushioned stand-on platform
- Ergonomic and intuitive operation: driving, lifting and steering processes can be controlled simultaneously by left- or right-handed operators using just one hand
- Battery changing made easy: optional lateral battery change for even greater availability

Compactness

- High pallet reloading rate: compact size allows for quick and safe operation
- Optimal use of space: copes with very narrow aisles thanks to its compact size, optional creep speed function and high manoeuvrability

Safety

- All-round safety: height-adjustable side guards keep the driver safe and stable, and provide optimal protection in all driving situations
- Safety in mind: optional load capacity display shows the operator the current mast height and associated residual load capacity at all times
- Safe around corners: Curve Speed Control automatically adapts the speed when cornering to the steering angle
- Maximum safety distance: Optional combi-tiller adjusts the distance between truck and operator to increase driving speed in pedestrian mode to 6 km/h

Environmental Responsibility

- Blue-Q efficiency mode allows energy savings of up to 7 per cent at the press of a button, with no loss of performance
- Very few noise emissions due to extremely quiet drive and lifting motor
- Over 95 per cent of all installed materials are recyclable

EXV-SF High Lift Pallet Truck with Stand-on Platform Equipment Variants



		FYV-SF 14	FYV-SF 14i	FYV-SF 16	EXV-SF 16i	FXV-SF 20	FYV-SF 20i
	Display and operating unit with colour display for selection of driving programme	EXV OI 14	EXV OI 141	EXV OI 10	EXV OI TOI	EXV OI 20	EXV OI ZOI
	Pneumatically cushioned folding stand-on platform						
	Integrated storage facilities	•	•	•		•	
	2-tonne load capacity with initial lift when mast is not used						
	Easy-grip tiller for left and right-handed operators	•		•		•	
	Two-stage setting option for high-precision lifting and lowering						
	New Blue-Q energy-saving system						
General	Various non-deflecting fork lengths	0	0	0	0		
Gen	Various fork lengths for pallet cage	•		•	•		
	Accessory bar	0	0	0	0	0	0
	Electric preparation for data terminal	0	0	0	0	0	0
	Cold storage version	0	0	0	0	0	0
	High-performance rotary driving motor has very low maintenance costs	•	•	•	•	•	•
	Electrical steering unit: AC steering motor for exceptionally fatigue-free operation						
	Proportional valve technology for high-precision movements		•				
	Duplex mast	0	0	0	0	0	0
	NiHo mast	0	0	0	0	0	0
	Triplex mast	0	0	0	0	0	0
+=	Mast protective grille	•	•	•	•	•	•
Mast	Protective mast screen made from polycarbonate	0	0	0	0	0	0
	Load capacity display	0	0	0	0	0	0
	Initial lift	_	•	_	•	_	•
	Automatic lowering of initial lift at 1,500 mm mast height	_	0	_	0	_	0
	Drive wheel tyres, polyurethane	•	•	•	•	•	•
	Drive wheel tyres, polyurethane, profiled	0	0	0	0	0	0
	Drive wheel tyres, solid rubber	0	0	0	0	0	0
	Drive wheel tyres, solid rubber, profiled	0	0	0	0	0	0
S	Drive wheel tyres, polyurethane (75 Shore) for better traction	0	0	0	0	0	0
Wheels	Drive wheel tyres, solid rubber, natural-coloured	0	0	0	0	0	0
>	Load roller tyres, polyurethane, single	0	0	0	0	0	0
	Load roller tyres, polyurethane, tandem	•	•	•	•	•	•
	Fully enclosed components which are impervious to dirt and dust	•	•	•	•	•	•
	Stabilising wheel, single	•	•		•	_	_
	Stabilising wheel, double	0	0	0	0	•	•
	FleetManager: Access authorisation	0	0	0	0	0	0
	FleetManager: Shock detection	0	0	0	0	0	0
	FleetManager: Reports	0	0	0	0	0	0
Safety	OPTISPEED speed reduction when driving around corners	•	•	•	•	•	•
Saf	Combi tiller: Adjustable tiller length for sufficient space between truck and operator	0	0	0	0	0	0
	Access authorisation with STILL key		•	•	•	•	•
	PIN code access	0	O	0	0	0	0
	Load backrest	•	•	•	•	•	•
	Battery compartment for battery up to 250 Ah for battery replacement using crane	•	•	•	•	•	•
	Battery compartment for battery up to 375 Ah for battery replacement using crane	0	0	0	0	0	0
Battery	Battery compartment for battery up to 375 Ah for battery replacement using roller track and changing frame	0	0	0	0	_	_
Bat	Battery compartment for battery up to 500 Ah for battery replacement using roller track	0	0	0	0	_	_
	and changing frame						
	Built-in charger for battery replacement using crane	0	0	0	0	0	0

lacktriangle Standard lacktriangle Option lacktriangle Not available





STILL Materials Handling Ltd

Aston Way

Leyland Preston

PR26 7UX

Tel.: +44 (0)845 603 6827

Fax: +44 (0)1772 454668

STILL Materials Handling Ltd

19 Hennock Road

Marsh Barton Trading Estate

Exeter

EX2 8RU

Tel.: +44 (0)1392 435151

Fax: +44 (0)1392 824328

info@still.co.uk

For further information please visit:

www.still.co.uk



STILL is certified in the following areas: Quality management, occupational safety, environmental protection and energy management.



ISO 9001 ISO 14001 OHSAS 18001 ISO 50001

GL Systems Certification